mahindra

Aim to reach

the peak of financial growth

Mahindra Manulife Aggressive Hybrid Fund

(An open ended hybrid scheme investing predominantly in equity and equity related instruments)

September 30, 2023

Why invest in this Scheme ?



Balanced portfolio with growth focus



Security selection through robust process frameworks

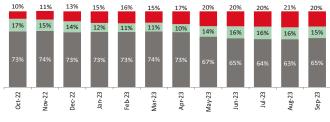


Suitable for planning long term goals

Scheme Positioning

- Tactical allocations across asset class adaptive to market cycles
- Higher equity allocation to companies with high growth potential from across market caps
- High emphasis on quality of debt securities through a robust credit risk appraisal process

12 Month Market Capitalization Trend (%to Equity Holdings)



■ Large Cap Mid Cap Small Cap

As per the Market Capitalization data provided by AMFI (In line with the applicable SEBI guidelines)

Top 5 Sectors of the scheme (% to Net Assets)						
Sector	MMAHF	CRISIL Hybrid 35+65 Aggressive Index				
Financial Services	25.20%	32.25%				
Capital Goods	8.20%	3.00%				
Information Technology	7.82%	10.96%				
Oil Gas & Consumable Fuels	6.15%	9.50%				
Automobile And Auto Components	5.63%	6.46%				
		Data as on Contember 20, 2022				

Data as on September 30, 2023

Portfolio Information

Annualised Portfolio YTM*1A	7.39%³
Macaulay Duration^	3.14 years³
Modified Duration^	3.02 ³
Residual Maturity^	4.01 years³
Portfolio Turnover Ratio (Last 1 year)	0.57
As on (Date)	Sep 30, 2023
Standard Deviation	11.29%
Beta ²	1.09
Sharpe Ratio#	1.19
Jenson's Alpha	0.2742

*In case of semi annual YTM, it will be annualised ^For debt component

#Risk-free rate assumed to be 6.95% (MIBOR as on 29-09-23) - Source: www.mmda.org

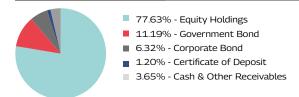
¹Yield to maturity should not be construed as minimum return offered by the Scheme; ²Beta is calculated on the basis of average monthly rolling returns as of last day of the month since inception till September 30, 2023 and annualized ³Calculated on amount invested in debt securities (including accrued interest), deployment of funds in TREPS and Reverse Repo and net receivable / payable.

Calculated for the period since inception till. September 30, 2023. | Data Source: ICRA Analytics, Bloomberg | Data as on September 30, 2023 | N.A.: Net Assets

Portfolio Update for the Month

- Key Overweight sectors/Industries include Capital Goods, Construction and Chemicals sector vs the Scheme's Benchmark
- Key Underweight sectors /Industries include FMCG, Metals & Mining and Consumer Services vs the Scheme's Benchmark
- Portfolio has higher allocation to equities vs benchmark with proportional mix to large/mid and small

Asset Allocation (%)



Data as on September 30, 2023

Top 10 Equity Holdings (as on September 30, 2023) Security % of Net Assets **HDFC Bank Limited** 6.12% ICICI Bank Limited 5.61% Reliance Industries Limited 4.59% State Bank of India 3.78% 3.63% Infosys Limited Tata Consultancy Services Limited 2.42% Axis Bank Limited 2.22% Larsen & Toubro Limited 2.22% Bharti Airtel Limited 1.74% Tata Motors Limited 1.67% Total 34.01%

Top 5 Debt Holdings (as on September 30, 2023)					
Security	% to Net Assets				
7.26% GOI (MD 06/02/2033) (SOV)	4.08%				
7.06% GOI (MD 10/04/2028) (SOV)	2.66%				
7.38% GOI (MD 20/06/2027) (SOV)	2.32%				
7.18% GOI (MD 14/08/2033) (SOV)	1.82%				
REC Limited (CB)	1.22%				
Total	12.12%				

CP - Commercial Paper, CD - Certificate of Deposit, CB - Corporate Bond, SOV- Sovereign

Investment Objective:

The Scheme seeks to generate long term capital appreciation and also income through investments in equity and equity related instruments and investments in debt and money market instruments. However, there can be no assurance that the investment objective of the Scheme will be achieved. The Scheme does not assure or guarantee any returns.

Fund Manager:

Ms. Fatema Pacha (Equity) | Total Experience: 18 years **Experience in managing this fund:** 2 years and 11 months (Managing since October 16, 2020)

Mr. Manish Lodha (Equity) | Total Experience: 23 years Experience in managing this fund: 2 years and 9 months (Managing since December 21, 2020)

Mr. Rahul Pal (Debt) | Total Experience: 22 years

Experience in managing this fund: 4 years and 2 month (Managing

since July 19, 2019)

Date of allotment: July 19, 2019

Benchmark: CRISIL Hybrid 35+65 Aggressive Index

Option: IDCW (IDCW Option will have IDCW Reinvestment (D) & IDCW Payout facility) and Growth (D) D-Default

Minimum Application Amount: Rs. 1,000/- and in multiples of Re. 1/thereafter

Minimum Redemption Amount: Rs. 1,000/- or 100 units or account

Minimum Weekly & Monthly SIP Amount: Rs 500 and in multiples of Re. 1/- thereafter

Monthly AAUM as on September 30, 2023 (Rs. in Cr.): 814.24 Quarterly AAUM as on September 30, 2023 (Rs. in Cr.): 778.12 Monthly AUM as on September 30, 2023 (Rs. in Cr.): 820.79

Entry Load: Not applicable

Exit Load: 10% of the units allotted shall be redeemed without any exit load, on or before completion of 3 months from the date of allotment of Units. Any redemption in excess of the above limit shall be subject to the following

- \bullet An exit load of 1% is payable if Units are redeemed / switched-out on or before completion of 3 months from the date of allotment of Units;
- Nil If Units are redeemed / switched-out aftercompletion of 3 months from the date of allotment of Units

Significant Portfolio changes of the Current Month

Fresh Additions	Complete Exits		
Security	Security		
ABB India Limited	Container Corporation of India Limited		
Hero MotoCorp Limited	Kajaria Ceramics Limited		
L&T Finance Holdings Limited	Oberoi Realty Limited		
-	Voltamp Transformers Limited		

Note: The companies/stock(s) referred above are only for the purpose of disclosure of significant portfolio changes during the month and should not be construed as recommendation to buy/sell/ hold. The fund manager may or may not choose to hold these companies/stocks, from time to time. Investors are requested to consult their financial, tax and other advisors before taking any investment decision(s). Data as on September 30, 2023

Scheme Performance (as on September 29, 2023)

Mahindra Manulife Aggressive	CAGR Returns (%)			Value of Investment of ₹ 10,000*			NAV / Index Value	
Hybrid Fund	1 Year 3 Years Since Incept		Since Inception	1 Year (₹)	3 Years (₹) Since Inception		(as on September 29, 2023)	
Regular Plan - Growth Option	17.77	21.76	17.67	11,771	18,041	19,809	19.8092	
CRISIL Hybrid 35+65 Aggressive Index^	13.25	16.78	13.56	11,321	15,921	17,056	16,154.46	
Nifty 50 TRI^^	16.11	21.89	15.12	11,606	18,099	18,066	28,807.77	

^Additional Benchmark. CAGR - Compounded Annual Growth Rate. Inception/Allotment date: 19-Jul-19. Past performance may or may not be sustained in future and should not be used as a basis of comparison with other investments. Since inception returns of the scheme is calculated on face value of Rs. 10 invested at inception. The performance details provided above are of Growth Option under Regular Plan Different Plans i.e Regular Plan and Direct Plan under the scheme has different expense structure. Based on standard investment of Rs. 10,000 made at the beginning of the relevant period. Ms. Fatema Pacha is managing this scheme since October 16, 2020. Mr. Manish Lodha is managing this fund since December 21, 2020.

SIP Performance (as on September 29, 2023)

SIP Investment	Total Amount Invested (₹)	Regula	ar Plan	CRISIL Hybrid 35+65 Aggressive Index^		Nifty 50 TRI^^		
Period		Market Value (₹)	CAGR Returns (%)	Market Value (₹)	CAGR Returns (%)	Market Value (₹)	CAGR Returns (%)	
1 Year	1,20,000	1,33,068	21.00	1,29,584	15.28	1,29,901	15.80	
3 Years	3,60,000	4,51,438	15.31	4,28,363	11.66	4,40,637	13.62	
Since Inception	5,00,000	7,19,399	17.67	6,67,643	13.96	7,07,327	16.83	

Madditional Benchmark. CAGR - Compounded Annual Growth Rate. Inception/Allotment date: 19-Jul-19. Past performance may or may not be sustained in future and should not be used as a basis of comparison with other investments. Returns greater than 1 year period are compounded annualized. For SIP returns, monthly investment of equal amounts invested on the 1st business day of every month has been considered. CAGR Returns (%) are computed after accounting for the cash flow by using the XIRR method (investment internal rate of return).

Distributed by:

Disclaimer: Readers of this material should rely on information / data arising out of their own investigations and advised to seek independent professional advice and arrive at an informed decision before making any investments. Neither Mahindra Manulife Investment Management Private Limited nor Mahindra Manulife Trustee Private Limited, its directors or associates shall be liable for any damages that may arise from the use of the information contained herein.

Get in Touch: Unit No. 204, 2nd Floor, Amiti Building, Piramal Agastya Corporate Park, LBS Road, Kamani Junction, Kurla (W), Mumbai - 400 070. Phone: +91-22-66327900, Fax: +91-22-66327932

Toll Free No.: 1800 419 6244 Website: www.mahindramanulife.com

Mahindra Manulife **Aggressive Hybrid**

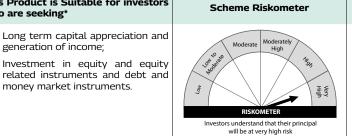
Scheme Name

Fund

This Product is Suitable for investors who are seeking*

Investment in equity and equity related instruments and debt and money market instruments.

generation of income;



CRISIL Hvbrid 35+65 Aggressive Index

Scheme

Benchmark



^{*}Investors should consult their financial advisers if in doubt about whether the product is suitable for them.

Performance of other schemes managed by the Fund Manager(s) (as on September 29, 2023)

Scheme Name	Scheme	Fund Manager(s)	Managing	CAGR Returns (%)		
	Inception Date		since	1 yr	3 yrs	5 yrs
Mahindra Manulife ELSS Fund - Reg - Growth	18-Oct-16	Ms. Fatema Pacha	16-Oct-20	20.07	26.40	14.73
		Mr. Manish Lodha	21-Dec-20			
Nifty 500 Index TRI [^]			24.5	17.69	24.14	14.89
Mahindra Manulife Multi Cap Fund - Reg - Growth	11-May-17	Mr. Manish Lodha Ms. Fatema Pacha	21-Dec-20 16-Oct-20	23.48	30.64	20.03
Nifty 500 Multicap 50:25:25 TRI Index ^		MS. Faterna Patria	16-001-20	22.80	28.13	17.01
Mahindra Manulife Consumption Fund - Reg - Growth	13-Nov-18	Mr. Abhinav Khandelwal	1-Apr-22	22.00	20.13	17.01
	10 1101 10	Ms. Fatema Pacha	21-Dec-20	12.80	22.83	-
Nifty India Consumption TRI^				8.43	20.55	-
Mahindra Manulife Mid Cap Fund - Reg - Growth	30-Jan-18	Mr. Abhinav Khandelwal	1-Feb-22	31.27	22.02	20.06
		Mr. Manish Lodha	21-Dec-20	31.27	32.03	20.06
Nifty Midcap 150 TRI^				30.77	33.82	20.88
Mahindra Manulife Equity Savings Fund - Reg - Growth	01-Feb-17	Mr. Manish Lodha (Equity Portion)	21-Dec-20			
		Mr. Renjith Sivaram (Equity Portion)	03-Jul-23	10.93	13.31	10.02
		Mr. Kush Sonigara ^{\$}	03-Jul-23	10.93	15.51	10.02
		Mr. Rahul Pal (Debt Portion)	Since inception			
Nifty Equity Savings Index TRI^				10.37	11.02	9.17
Mahindra Manulife Large Cap Fund - Reg - Growth	15-Mar-19	Mr. Abhinav Khandelwal	1-Mar-22	15.31	22.31	_
		Ms. Fatema Pacha	21-Dec-20	13.31	22.31	_
Nifty 100 Index TRI^				13.37	21.20	-
Mahindra Manulife Large & Mid Cap Fund - Reg - Growth	30-Dec-19	Mr. Manish Lodha	21-Dec-20	21.53	27.91	_
		Mr. Abhinav Khandelwal	1-Feb-22			
NIFTY Large Midcap 250 TRI^	244 22			22.00	27.52	-
Mahindra Manulife Arbitrage Fund - Reg - Growth	24-Aug-20	Mr. Abhinav Khandelwal (Equity Portion)	1-Apr-22			
		Mr. Manish Lodha (Equity Portion)	21-Dec-20	5.50	3.67	-
		Mr. Rahul Pal (Debt Portion)	Since inception			
Nifty 50 Arbitrage Index^				7.49	5.04	-
Mahindra Manulife Focused Fund - Reg - Growth	17-Nov-20	Mr. Krishna Sanghavi	Since inception			
		Ms. Fatema Pacha	21-Dec-20	23.95	-	-
NSE 500 Index TRI^				17.69	-	-
Mahindra Manulife Flexi Cap Fund - Reg - Growth	23-Aug-21	Ms. Fatema Pacha	Since inception	22.86	_	_
		Mr. Manish Lodha		22.00	_	_
Nifty 500 TRI^				17.69	-	-
Mahindra Manulife Liquid Fund - Reg - Growth	04-Jul-16	Mr Rahul Pal	Since inception	6.89	4.73	5.26
CDICII Listrid Dalta Dalta Dalta dana		Mr. Amit Garg	08-Jun-20	7.00	4.07	F 43
CRISIL Liquid Debt B-I Index^ Mahindra Manulife Low Duration Fund - Reg - Growth	15-Feb-17	Mr Rahul Pal	Cinco incontion	7.00 6.62	4.97 4.39	5.43 5.66
CRISIL Low Duration Debt B-I Index^	15-Feb-17	MI Railut Pat	Since inception	7.58	5.48	6.42
Mahindra Manulife Ultra Short Duration Fund - Reg -	17-Oct-19	Mr Rahul Pal	Since inception	7.50	J.40	0.42
Growth	1. 550 15	Mr. Amit Garg	08-Jun-20	6.80	4.62	-
CRISIL Ultra Short Duration Debt B-I Index^				7.51	5.46	-
	23-Jul-19	Mr Rahul Pal	Since inception			
Mahindra Manulife Overnight Fund - Reg - Growth		NA: Assit Court	08-Jun-20	6.38	4.44	-
Mahindra Manulife Overnight Fund - Reg - Growth		Mr. Amit Garg	00-3411-20			
-		Mr. Amit Garg	00-3411-20	6.55	4.60	-
CRISIL Liquid Overnight Index^	20-Aug-18	Mr. Rahul Pal	Since inception	6.55 5.99	4.60 3.04	- 4.52
CRISIL Liquid Overnight Index^ Mahindra Manulife Dynamic Bond Fund - Reg - Growth CRISIL Dynamic Bond B-III Index^		Mr. Rahul Pal				
CRISIL Liquid Overnight Index^ Mahindra Manulife Dynamic Bond Fund - Reg - Growth CRISIL Dynamic Bond B-III Index^	20-Aug-18 23-Feb-21	Mr. Rahul Pal Mr. Rahul Pal	Since inception	5.99 8.60	3.04	4.52
CRISIL Liquid Overnight Index^ Mahindra Manulife Dynamic Bond Fund - Reg - Growth CRISIL Dynamic Bond B-III Index^ Mahindra Manulife Short Duration Fund - Reg - Growth		Mr. Rahul Pal		5.99 8.60 6.33	3.04 6.83	4.52
CRISIL Liquid Overnight Index^ Mahindra Manulife Dynamic Bond Fund - Reg - Growth CRISIL Dynamic Bond B-III Index^ Mahindra Manulife Short Duration Fund - Reg - Growth		Mr. Rahul Pal Mr. Rahul Pal Mr. Kush Sonigara ^s	Since inception	5.99 8.60	3.04 6.83	4.52
CRISIL Liquid Overnight Index^ Mahindra Manulife Dynamic Bond Fund - Reg - Growth CRISIL Dynamic Bond B-III Index^ Mahindra Manulife Short Duration Fund - Reg - Growth CRISIL Short Duration Debt B-II Index^		Mr. Rahul Pal Mr. Rahul Pal	Since inception	5.99 8.60 6.33	3.04 6.83	4.52
CRISIL Liquid Overnight Index^ Mahindra Manulife Dynamic Bond Fund - Reg - Growth CRISIL Dynamic Bond B-III Index^ Mahindra Manulife Short Duration Fund - Reg - Growth CRISIL Short Duration Debt B-II Index^	23-Feb-21	Mr. Rahul Pal Mr. Rahul Pal Mr. Kush Sonigara ^s	Since inception	5.99 8.60 6.33	3.04 6.83	4.52
CRISIL Liquid Overnight Index^ Mahindra Manulife Dynamic Bond Fund - Reg - Growth	23-Feb-21	Mr. Rahul Pal Mr. Rahul Pal Mr. Kush Sonigara ^s Ms. Fatema Pacha (Equity Portion)	Since inception Since inception	5.99 8.60 6.33 7.82	3.04 6.83	4.52

Benchmark CAGR - Compounded Annual Growth Rate. SDedicated Fund Manager for Overseas Investments.

Past performance may or may not be sustained in future and should not be used as a basis of comparison with other investments. The performance details provided above are of Growth Option under Regular Plan Different Plans i.e Regular Plan and Direct Plan under the scheme has different expense structure. Mr. Rahul Pal manages 10 schemes, Ms. Fatema Pacha manages 8 schemes and Mr. Manish Lodha manages 10 schemes each of Mahindra Manulife Mutual Fund. The performance data for the schemes which have not completed one year has not been provided.

Disclaimer: Readers of this material should rely on information / data arising out of their own investigations and advised to seek independent professional advice and arrive at an informed decision before making any investments. Neither Mahindra Manulife Investment Management Private Limited nor Mahindra Manulife Trustee Private Limited, its directors or associates shall be liable for any damages that may arise from the use of the information contained herein.

Get in Touch: Unit No. 204, 2nd Floor, Amiti Building, Piramal Agastya Corporate Park, LBS Road, Kamani Junction, Kurla (W), Mumbai – 400 070. Phone: +91-22-66327900, Fax: +91-22-66327932, Toll Free No.: 1800 419 6244 Website: www.mahindramanulife.com