

MUTUAL

Aim to reach

the peak of financial growth

Mahindra Manulife Aggressive Hybrid Fund

(An open ended hybrid scheme investing predominantly in equity and equity related instruments)

May 31, 2024





Balanced portfolio with growth focus



Security selection through robust process frameworks

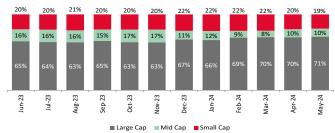


Suitable for planning long term goals

Scheme Positioning

- Tactical allocations across asset class adaptive to market cycles
- Higher equity allocation to companies with high growth potential from across market caps
- High emphasis on quality of debt securities through a robust credit risk appraisal process

12 Month Market Capitalization Trend (% to Equity Holdings)



As per the Market Capitalization data provided by AMFI (In line with the applicable SEBI guidelines)

Top 5 Sectors of the scheme@ (% to Net Assets)

Sector	MMAHF*	CRISIL Hybrid 35+65 Aggressive Index
Financial Services	22.69%	29.46%
Information Technology	7.86%	9.17%
Fast Moving Consumer Goods	7.41%	7.62%
Oil Gas & Consumable Fuels	6.30%	10.36%
Automobile And Auto Components	5.86%	7.90%
@Fthth		Data as on May 31, 2024

For the equity portion
*Mahindra Manulife Aggressive Hybrid Fund

ity portion Data as on May

Portfolio Information

Annualised Portfolio YTM*1^	7.82%²
Macaulay Duration^	4.31 years²
Modified Duration^	4.31 ²
Residual Maturity^	6.73 years ²
Portfolio Turnover Ratio (Last 1 year)	0.80
As on (Date)	May 31, 2024
Standard Deviation	10.07%
Beta	1.06
Sharpe Ratio#	0.92
Jenson's Alpha	0.2208

*In case of semi annual YTM, it will be annualised ^For debt component

#Risk-free rate assumed to be 6.76% (MIBOR as on 31-05-24) - Source: www.mmda.org

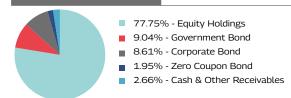
¹Yield to maturity should not be construed as minimum return offered by the Scheme; ²Calculated or amount invested in debt securities (including accrued interest), deployment of funds in TREPS and Reverse Repo and net receivable / payable.

Calculated for the period since inception till May 31, 2024. | Data Source: ICRA Analytics, Bloomberg | Data as on May 31, 2024 | N.A.: Net Assets

Portfolio Update for the Month

- Key Overweight sectors/Industries include Capital Goods, Consumer Durables and Construction sector vs the Scheme's Benchmark
- Key Underweight sectors /Industries include Power, Oil & Gas and Metals & Mining vs the Scheme's Benchmark

Asset Allocation (%)



Data as on May 31, 2024

34.73%

Security % of Net Assets ICICI Bank Limited 5.45% HDFC Bank Limited 4.89% Reliance Industries Limited 4.17% State Bank of India 4.09% Infosys Limited 3.45%

Top 10 Equity Holdings (as on May 31, 2024)

 Infosys Limited
 3.45%

 Larsen & Toubro Limited
 3.21%

 ITC Limited
 3.05%

 Axis Bank Limited
 2.59%

 Tata Consultancy Services Limited
 2.01%

 Shriram Finance Limited
 1.83%

Top 5 Debt Holdings (as on May 31, 2024)

Security	% to Net Assets
7.18% GOI (MD 24/07/2037) (SOV)	3.41%
7.18% GOI (MD 14/08/2033) (SOV)	3.24%
Bharti Telecom Limited (CB)	2.06%
Tata Motors Finance Limited (ZCB)	1.95%
TVS Credit Services Limited (CB)	1.71%
Total	12.37%

CP - Commercial Paper, CD - Certificate of Deposit, CB - Corporate Bond, SOV- Sovereign

Investment Objective:

The Scheme seeks to generate long term capital appreciation and also income through investments in equity and equity related instruments and investments in debt and money market instruments. However, there can be no assurance that the investment objective of the Scheme will be achieved. The Scheme does not assure or guarantee any returns.

Fund Manager:

Ms. Fatema Pacha (Equity) | Total Experience: 18 years Experience in managing this fund: 3 years and 7 months (Managing since October 16, 2020)

Mr. Manish Lodha (Equity) | Total Experience: 23 years

Experience in managing this fund: 3 years and 5 months (Managing since December 21, 2020)

Mr. Rahul Pal (Debt) | Total Experience: 22 years **Experience in managing this fund:** 4 years and 10 months (Managing since July 19, 2019)

Mr. Amit Garg^{££} (Debt) | Total Experience: 19 years

Experience in managing this fund: 1 month (Managing since May 02,

EEPursuant to change in Fund Management Responsibilities, the scheme shall be co-managed by Ms. Fatema Pacha, Mr. Manish Lodha, Mr. Rahul Pal and Mr. Amit Garg effective May 2, 2024

Date of allotment: July 19, 2019

Benchmark: CRISIL Hybrid 35+65 Aggressive Index

Option: IDCW (IDCW Option will have IDCW Reinvestment (D) & IDCW Payout facility) and Growth (D) D-Default

Minimum Application Amount: Rs. 1,000/- and in multiples of Re. 1/thereafter

Minimum Weekly & Monthly SIP Amount: Rs 500 and in multiples of Re.

Monthly AAUM as on May 31, 2024 (Rs. in Cr.): 1,152.43 Monthly AUM as on May 31, 2024 (Rs. in Cr.): 1,168.14

Entry Load: Not applicable

Exit Load: 10% of the units allotted shall be redeemed without any exit load, on or before completion of 3 months from the date of allotment of Units. Any redemption in excess of the above limit shall be subject to the following exit load

- \bullet An exit load of 1% is payable if Units are redeemed / switched-out on or before completion of 3 months from the date of allotment of Units;
- Nil If Units are redeemed / switched-out aftercompletion of 3 months from the date of allotment of Units

Significant Portfolio changes of the Current Month

Fresh	Fresh Additions		Complete Exits	
Security		Security		
Bharat Electronics Limited	-	ABB India Limite	ed	-
	-	Torrent Pharma	ceuticals Limited	-

Note: The companies/stock(s) referred above are only for the purpose of disclosure of significant portfolio changes during the month and should not be construed as recommendation to buy/sell/ hold. The fund manager may or may not choose to hold these companies/stocks, from time to time. Investors are requested to consult their financial, tax and other advisors before taking any investment decision(s). Data as on May 31, 2024

Scheme Performance (as on May 31, 2024)

Mahindra Manulife Aggressive	CAGR Returns (%)			Value of Investment of ₹ 10,000*			NAV / Index Value	
Hybrid Fund	1 Year	3 Years	Since Inception	1 Year (₹)	3 Years (₹)	Since Inception	(as on May 31, 2024)	
Regular Plan - Growth Option	29.89	16.66	19.32	12,999	15,883	23,643	23.6431	
CRISIL Hybrid 35+65 Aggressive Index^	23.03	13.16	15.05	12,310	14,497	19,794	18,748.29	
Nifty 50 TRI^^	22.95	14.44	16.31	12,302	14,991	20,875	33,285.90	

[^]Benchmark ^^Additional Benchmark. CAGR - Compounded Annual Growth Rate. Inception/Allotment date: 19-Jul-19. Past performance may or may not be sustained in future and should not be used as a basis of comparison with other investments. Since inception returns of the scheme is calculated on face value of Rs. 10 invested at inception. The performance details provided above are of Growth Option under Regular Plan. Different Plans i.e Regular Plan and Direct Plan under the scheme has different expense structure. *Based on standard investment of Rs. 10,000 made at the beginning of the relevant period. Ms. Fatema Pacha is managing this scheme since October 16, 2020. Mr. Manish Lodha is managing this fund since December 21, 2020.

SIP Performance (as on May 31, 2024)

SIP Investment	Total Amount Invested (₹)	Regula	Regular Plan CRISIL Hybrid 35+65 Aggressive Index^		Nifty 50 TRI^^		
Period		Market Value (₹)	CAGR Returns (%)	Market Value (₹)	CAGR Returns (%)	Market Value (₹)	CAGR Returns (%)
1 Year	1,20,000	1,37,691	28.45	1,34,290	22.82	1,33,075	20.83
3 Years	3,60,000	4,78,159	19.34	4,53,714	15.62	4,55,493	15.90
Since Inception	5,80,000	9,46,687	20.43	8,61,430	16.41	9,03,042	18.41

^Benchmark ^^Additional Benchmark. CAGR - Compounded Annual Growth Rate. Inception/Allotment date: 19-Jul-19. **Past performance may or may not be sustained in future and should not be used as a basis of comparison with other investments.** Returns greater than 1 year period are compounded annualized. For SIP returns, monthly investment of equal amounts invested on the 1st business day of every month has been considered. CAGR Returns (%) are computed after accounting for the cash flow by using the XIRR method (investment internal rate of return).

Distributed by:

 $\textbf{Disclaimer:} \ \text{Readers of this material should rely on information} \ / \ \text{data arising out of their own investigations}$ and advised to seek independent professional advice and arrive at an informed decision before making any investments. Neither Mahindra Manulife Investment Management Private Limited nor Mahindra Manulife Trustee Private Limited, its directors or associates shall be liable for any damages that may arise from the use of the information contained herein.

Get in Touch: Unit No. 204, 2nd Floor, Amiti Building, Piramal Agastya Corporate Park, LBS Road, Kamani Junction, Kurla (W), Mumbai - 400 070. Phone: +91-22-66327900, Fax: +91-22-66327932

Toll Free No.: 1800 419 6244 Website: www.mahindramanulife.com

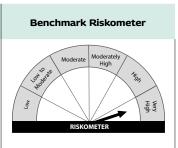
Scheme Name		This Product is Suitable for investors who are seeking**				
Mahindra Manulife Aggressive Hybrid	•	Long term capital appreciation and generation of income;				
Fund	•	Investment in equity and equity				

d equity related instruments and debt and money market instruments.



Benchmark CRISIL Hvbrid 35+65 Aggressive Index

Scheme



^{**}Investors should consult their financial advisers if in doubt about whether the product is suitable for them.

Scheme Name	Scheme	Fund Manager(s)	Managing	CAGR Returns (%)		
	Inception Date		since	1 yr	3 yrs	5 yrs
Mahindra Manulife ELSS Tax Saver Fund - Reg - Growth	18-Oct-16	Ms. Fatema Pacha	16-Oct-20	29.97	17.49	17.21
		Mr. Manish Lodha	21-Dec-20			
Nifty 500 Index TRI ^A	44.4		24.5	35.06	18.08	17.83
Mahindra Manulife Multi Cap Fund - Reg - Growth	11-May-17	Mr. Manish Lodha	21-Dec-20	46.78	22.74	23.55
Nifty 500 Multicap 50:25:25 TRI Index ^		Ms. Fatema Pacha	16-Oct-20	42.18	20.99	20.55
Mahindra Manulife Consumption Fund - Reg - Growth	13-Nov-18	Mr. Abhinav Khandelwal	1-Apr-22	42.10	20.55	20.55
· ····································	10 1101 10	Ms. Fatema Pacha	21-Dec-20	31.59	17.97	15.20
Nifty India Consumption TRI^				32.36	20.35	18.13
Mahindra Manulife Mid Cap Fund - Reg - Growth	30-Jan-18	Mr. Abhinav Khandelwal	1-Feb-22	F0.04	26.72	26.10
		Mr. Manish Lodha	21-Dec-20	59.04	26.73	26.19
Nifty Midcap 150 TRI^				53.82	26.69	25.60
Mahindra Manulife Equity Savings Fund - Reg - Growth	01-Feb-17	Mr. Manish Lodha (Equity Portion)	21-Dec-20			
		Mr. Renjith Sivaram (Equity Portion)	03-Jul-23	17.49	9.62	10.65
		Mr. Pranav Patel#	05-Jan-24	17.49	9.62	10.65
		Mr. Rahul Pal (Debt Portion)	Since inception			
Nifty Equity Savings Index TRI^				13.05	8.90	9.51
Mahindra Manulife Large Cap Fund - Reg - Growth	15-Mar-19	Mr. Abhinav Khandelwal	1-Mar-22	29.74	14.23	15.16
		Ms. Fatema Pacha	21-Dec-20			
Nifty 100 Index TRI^				28.86	15.48	15.66
Mahindra Manulife Large & Mid Cap Fund - Reg - Growth	30-Dec-19	Mr. Manish Lodha	21-Dec-20	45.03	22.00	-
NIETV Large Midsan 250 TDM		Mr. Abhinav Khandelwal	1-Feb-22	41.00	21.00	
NIFTY Large Midcap 250 TRI^ Mahindra Manulife Arbitrage Fund - Reg - Growth	24-Aug-20	Mr. Abhinav Khandelwal	1-Apr-22	41.08	21.09	-
Talimara Taliane Albirage Falla Treg Crotter	24710620	(Equity Portion)	17tp1 22		4.20	
		Mr. Manish Lodha (Equity Portion)	21-Dec-20	5.92	4.38	-
		Mr. Rahul Pal (Debt Portion)	Since inception			
Nifty 50 Arbitrage Index^				8.17	5.80	-
Mahindra Manulife Focused Fund - Reg - Growth	17-Nov-20	Mr. Krishna Sanghavi	Since inception	47.44	23.34	-
NSE 500 Index TRI^		Ms. Fatema Pacha	21-Dec-20	25.00	10.00	
Mahindra Manulife Flexi Cap Fund - Reg - Growth	23-Aug-21	Ms. Fatema Pacha	Since inception	35.06	18.08	-
Plannida Planadic Fexicap Fana Reg Glowth	25 Aug 21	Mr. Manish Lodha	Since inception	33.24	-	-
Nifty 500 TRI^				35.06	-	-
Mahindra Manulife Liquid Fund - Reg - Growth	04-Jul-16	Mr Rahul Pal	Since inception			
		Mr. Amit Garg	08-Jun-20	7.26	5.66	5.23
CRISIL Liquid Debt A-I Index^				7.28	5.75	5.28
Mahindra Manulife Low Duration Fund - Reg - Growth	15-Feb-17	Mr Rahul Pal	Since inception	6.76	5.04	5.41
CRISIL Low Duration Debt A-I Index^				7.37	5.78	6.15
Mahindra Manulife Ultra Short Duration Fund - Reg - Growth	17-Oct-19	Mr Rahul Pal	Since inception	7.03	5.42	-
		Mr. Amit Garg	08-Jun-20	7.53	5.96	
CRISIL Ultra Short Duration Debt A-I Index^ Mahindra Manulife Overnight Fund - Reg - Growth	23-Jul-19	Mr Rahul Pal	Since inception	7.53	5.96	-
	20 Jul 10	Mr. Amit Garg	08-Jun-20	6.68	5.27	-
CRISIL Liquid Overnight Index^				6.84	5.43	-
Mahindra Manulife Dynamic Bond Fund - Reg - Growth	20-Aug-18	Mr. Rahul Pal	Since inception	6.31	3.95	4.51
CRISIL Dynamic Bond A-III Index^			<u> </u>	6.47	5.19	7.14
Mahindra Manulife Short Duration Fund - Reg - Growth	23-Feb-21	Mr. Rahul Pal	Since inception	630	477	
		Mr. Pranav Patel#	05-Jan-24	6.39	4.77	_
CRISIL Short Duration Debt A-II Index^				7.07	5.35	-
	30-Dec-21	Ms. Fatema Pacha (Equity Portion)				
		NAME AND STORY OF THE PROPERTY	Since inception	27.54	_	-
		Mr. Manish Lodha (Equity Portion)	Since inception		1	
		Mr. Rahul Pal (Debt Portion)	Since inception			
Growth			Since inception		_	_
Mahindra Manulife Balanced Advantage Fund - Reg - Growth Nifty 50 Hybrid Composite Debt 50: 50 Index^	42.0	Mr. Rahul Pal (Debt Portion)		14.77	-	-
Growth	12-Dec-22		Since inception		-	-

[^]Benchmark CAGR - Compounded Annual Growth Rate. *Dedicated Fund Manager for Overseas Investments.

Past performance may or may not be sustained in future and should not be used as a basis of comparison with other investments. The performance details provided above are of Growth Option under Regular Plan. Different Plans i.e. Regular Plan and Direct Plan under the scheme has different expense structure. Mr. Rahul Pal manages 11 schemes, Ms. Fatema Pacha manages 8 schemes, Mr. Manish Lodha manages 10 schemes each of Mahindra Manulife Mutual Fund and Mr. Amit Garg is managing 5 schemes of Mahindra Manulife Mutual Fund. The performance data for the schemes which have not completed one year has not been provided. Performance as on May 31, 2024

Note: \$\text{SWith effect from June 1, 2024, the name of the benchmark of the said scheme has been revised from S&P BSE 250 Small Cap Index TRI to BSE 250

Disclaimer: Readers of this material should rely on information / data arising out of their own investigations and advised to seek independent professional advice and arrive at an informed decision before making any investments. Neither Mahindra Manulife Investment Management Private Limited nor Mahindra Manulife Trustee Private Limited, its directors or associates shall be liable for any damages that may arise from the use of the information contained herein.

Get in Touch: Unit No. 204, 2nd Floor, Amiti Building, Piramal Agastya Corporate Park, LBS Road, Kamani Junction, Kurla (W), Mumbai - 400 070. Phone: +91-22-66327900, Fax: +91-22-66327932, Toll Free No.: 1800 419 6244 Website: www.mahindramanulife.com